

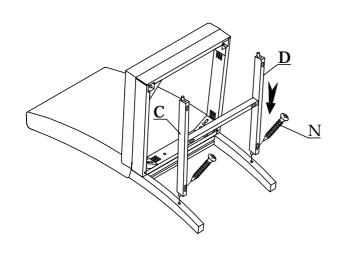
Made in Viet Nam

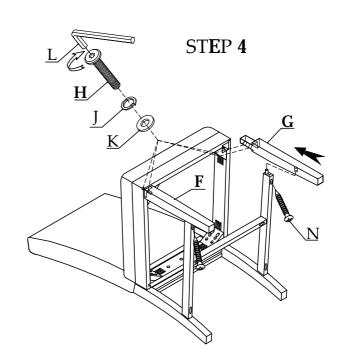
Riverside

email: <u>info@riverside-furniture.com</u>

Mix-n-Match **C**hairs **D**ining Room **A**ssembly Instructions

STEP 3

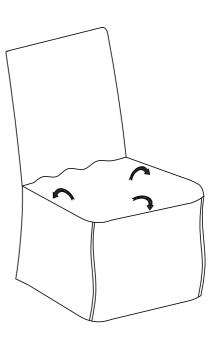




STEP 5

P

There is a foam rod sewn into the slip cover, to help tighten the seat fabric, tuck it between the seat and back panels. STEP 6

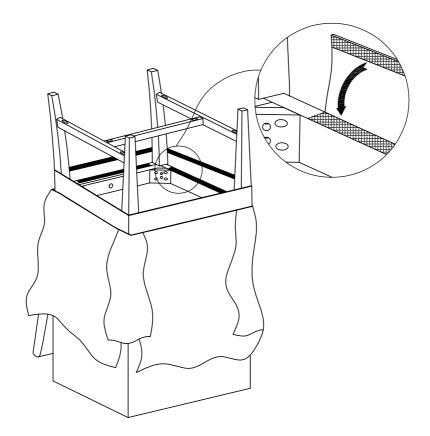


Riverside

email: info@riverside-furniture.com

Mix-n-Match **C**hairs **D**ining Room **A**ssembly Instructions

STEP 7



STEP 8

